
GRAVIPROBE QUICK GUIDE



1. CONTENT



2. ASSEMBLY



GRAVIPROBE QUICK GUIDE ₁₃₀



3. CONNECT



4. CREATE PROJECT

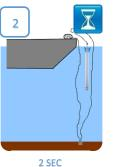






5. MEASURE

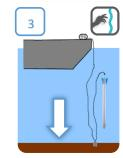


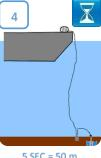


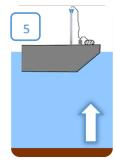




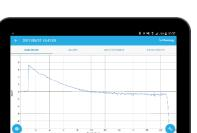
To download and process the data, tap the synchronise button Output Detected drops on the device will be added to the project.







5 SEC = 50 m



To view the data, tap project and select a drop in the list. Tap on a drop to view the data of the measurements.